
TEAM DIGITAL



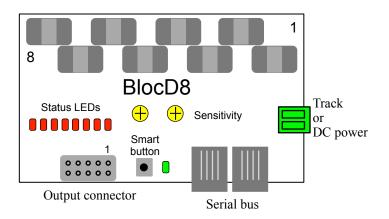
BlocD8 High Density Block Detector

- > 8 block detectors
- > Electrical isolation from the track
- > No track voltage drop
- > LED indicator for each block
- > 8 outputs for external LEDs or relays
- > Featuring "Smart" Programming
- > LocoNet® compatible
- > Eight configurable routes



Description

The BlocD8 is an eight block occupancy detector for DCC. It is particularly useful where high density or centrally located detection is desired. Yards and automatic train control are some examples. It provides complete isolation from the track by using transformer type sensors. This also means there is no drop in track voltage as there is with sensing diodes. The BlocD8 is designed to work well with the family of SIC24 Signal and Indicator Controllers and the CSC Central Signal Controller. The BlocD8 can be in a stand-alone mode with using the output connector or in a network with other devices using the serial bus.



TEAM DIGITAL, LLC

3111 Timber Valley Dr Kokomo IN 46902 www.teamdigital1.com

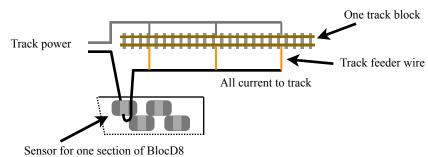
1	Operation	3
2	Getting Started	3
	1.1 LED Indicators	4
3	"Smart" Programming	4
4	Configuration Variables (CVs)	4
	4.02 Reset the BlocD8 to factory defaults	5
	4.1 Output Address	5
	4.2 Output Control	5
	4.3 Unoccupied Delay	5
	4.4 Decoder Configuration	5
	4.5 Status Report	5
	4.6 Input Control	6
	4.7 Route Execute Address	6
	4.8 Route Cell Address	6
	4.9 Send Address Delay	6
	4.10 Operations Mode Loco Address	6
5	Connections	7
	5.1 Power	7
	5.2 Track Block Sensors	7
	5.3 Output Drive	7
	5.4 10 PIN Output	7
	5.5 Serial Bus	7
6	Applications	7
	6.1 Relay drive	7
	6.2 Routes	7
7	Summary of Configuration Variables	8

1 Operation

The BlocD8 is capable of sensing current in eight isolated sections of track called blocks. This provides for detecting the presence of locomotives or other rolling stock that draw current from the track. The status LEDs on the BlocD8 indicate

when a block is occupied. For eternal block status indication the 10 pin connector and/or the serial bus can be used.

The track feed wire for one rail of the block is passed through one of the BlocD8 sensors before connecting the feeder to the track. All current flowing to a block must pass through a detector for proper operation. Do not power any type of accessory from the track feeder or there will be false block detection.



Locomotives, lighted cars and rolling stock with resistive wheels sets draw different amounts of current from the track. The BlocD8 has two potentiometers to adjust sensitivity. Turning the pot CCW will increase the sensitivity. **If the pot is turned fully CCW there may be false block detection**. Passing the feed wire through each sensor two times will increase the sensitivity and can improve reliable detection. See "TIP" in section 2.

Duty track can cause intermittent current flow. A built in filter keeps the BlocD8 from rapidly turning the status indicator off and on if the current flow is interrupted. This filter also keeps the status indicator on after a train leaves the block for a short period of time.

The BlocD8 includes a serial bus. If the bus is used the BlocD8 will send a message indicating the status of the related block. This message is available to any other device on the bus. The default address is 1 to 8 for the eight sensors respectively.

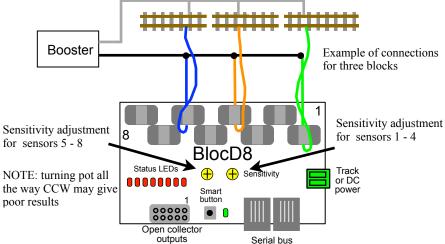
2 Getting Started

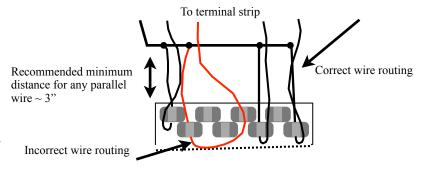
The BlocD8 does NOT require the serial bus to operate. If the serial bus is NOT used, no programming is required. Even if the serial bus is used programming may not be necessary if only one BlocD8 is used.

The following diagram shows the BlocD8 detecting three blocks in a single power district. Since each detector is completely isolated from the track and each other, no special provision is required for the BlocD8 to be used across several power districts.

The wire that passes through the sensor should be stranded with a recommend maximum size of AWG 18. The stiffer the wire the more likely a sensor could be damaged. The wire sheathing should not be removed. In an actual application a terminal strip can be used to connect the wire that loops though the sensors to the other wires.

The current sensors used in the BlocD8 are sensitive to radiated noise that can occur when high current is flowing through a wire. For this reason the track power wires to and from the BlocD8 must be carefully routed.



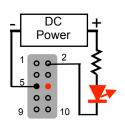


The diagram shows correct and incorrect ways to route wires. Incorrect routing of wires will cause false block detection. Wires with DCC current should be routed away from the sensors in a perpendicular manner.

The BlocD8 can be powered from the track or 12 volt DC filtered power supply. See section 5.1 for more details.

If external LED status indicators are used a separate DC power supply is required as shown.

If more than one BlocD8 is used in a serial bus network then the addresses will have to changes so there is no duplicates. See section 3, "Smart" Programming. For very custom programming see section 4, Configuration Variables for various options.



1.1 LED Indicators

The status LEDs will all light at power on. Subsequently they will light indicating which block is occupied. The green LED flashes about ever four seconds indicating normal operation.

3 "Smart" Programming

"Smart" programming is a term used to describe an easy way to program the BlocD8 addresses. The throttle is used to issue switch or accessory commands just like controlling switches (turnouts).

Programming is only require if the serial bus (called LocoNet® in a Digitrax system) is used and the addresses need to be changed from the factory settings.

To program in "Smart" mode, connect the BlocD8 power terminals to track power. Turn on power. Wait about 5 or 6 seconds.

Press the "Smart" program button and hold it down for approximately one second until status LED1 starts to flash. Then release it. The BlocD8 is now ready to have the addresses changed.

Using the throttle select the switch address or accessory number you want for the start of eight sequential addresses and issue a throw (reverse) command. The BlocD8 will reset and be ready to use with the new addresses.

To program other items start with Section 2 or 3 as show in the Smart Programming Summary table.

In steps 1 and 2 of section 3 a CV value is programmed instead of an address. Check the appropriate section in the manual to determine the CV value and use a switch address for that value.

Smart Programming Summary								
#Flashes	Description	t	С					
Section 1:	To start - Press the "Smart" button until LED1 starts to flash							
1	Beginning address for 8 sequential addresses	accept	accept					
Section 2:	To start here - Press the "Smart" button until the green LED lights - Nor	-sequential	addresses					
1	Input 1 address	accept	accept					
2	Input 2 address	accept	accept					
3	Input 3 address	accept	accept					
4	Input 4 address	accept	accept					
5	Input 5 address	accept	accept					
6	Input 6 address	accept	accept					
7	Input 7 address	accept	accept					
8	Input 8 address	accept	accept					
Section 3:	To start here - Press the "Smart" button until the green LED lights and t	hen turns o	ff					
1	Value of CV9 - Decoder configuration	set	clear					
2	Value of CV10 - Status report	set	clear					

Switch (Turnout) Terminology									
This manual	throw or t	close or c							
Digitrax	throw or t	close or c							
NCE	reverse or OFF or 2	normal or ON or 1							
Lenz	-	+							
MRC	OFF	ON							

4 Configuration Variables (CVs)

The BlocD8 supports Paged Mode Programming in Service Mode and Operations (Ops) Mode programming. To program in paged mode, connect the Track Power terminals to the programming track. See diagram on the front page. When power is applied, status LED 1 will come on and the green LED will flash when programming is successful. Some systems only apply power during actual programming, so LED1 will only be on during that time. The BlocD8 does not have built in feedback like a mobile decoder. Therefore, some systems may show a "no decoder on track" error or "can not read CV". However it still is programmed. To enter normal operation, disconnect from the program track and connect as defined is section 5.

To program in ops mode hold down the Smart button just before power is turned on. When the green LED turns on release the button then wait until LED1 turns off. The BlocD8 is now in ops mode until power is turned off. The default ops address is one (1). This is a loco address, so be careful when using this feature. The BlocD8 can be programmed so it is always in ops mode by setting option 3 in CV9. When using ops mode to change CV values, the BlocD8 does not recognize some new values until power is turned off and then back on. Programming CV7 with a value of 1 will restart the BlocD8 so power need not be cycled when programming in ops mode. This is the same as turning power off and then back on.

4.02 Reset the BlocD8 to factory defaults

To "reset" all CVs to factory defaults, turn power on and wait until all the red LEDs turns off. Then press the "Smart" button and continue to hold the button down (at least 16 seconds) until a red LED and the green LED are alternately flashing. Also programming CV7 with a value of 170 in ops mode will "reset" all CV's to the factory default value.

4.1 Output Address

These CVs determine the address of the outputs and how the output responds. Normally the output indicates the status of it's respective block and has the same address.

However, for special applications, each output can be controlled independent of the input by assigning a unique address.

Each output has two CVs, an address and a type which includes the address adder, that makes up the address. See section 7 for CV numbers. The type CV also contains the message type the output responds to. That is, the output will turn on when a command is received when this criteria is met. The following table shows the CV value to set the criteria.

To calculate the type CV value add up the selected values.

The address is constructed with two CVs, an address and an address adder. If an address greater than 255 is needed then the address adder value will be greater than zero. Otherwise the address is set by the address value only.

Output			
Address CV	Value	Select	
Address	1 - 255		
Program this value into the appropriate address CV			
Type CV	Value	Select	
Close	64		Select
Throw	0		one
Message type, sensor	32		Select
Message type, feedback (actual switch position)	16		
Message type, switch (commanded switch position)	0		one
Address adder (see the address adder table for amount to add)	0 - 9		
Program this value into the appropriate type CV			

Address A	Adder									
CV Value	0	1	2	3	4	5	6	7	8	9
ADD	0	256	512	768	1024	1280	1536	1792	2048	2304

The address adder value represents a number that is added to the address value to give the required address. The address adder table shows the CV value to use for the adder. When using "Smart" Programming to change the input (block address), these get changed also.

4.2 Output Control

See section 4.1 for special control of the outputs. This applies to both the status LEDs and open collector outputs as they are linked together.

4.3 Unoccupied Delay

CV56 to 63 - Unoccupied delay. Value x 256 ms = delay. Default is $12 (\sim 3 \text{ seconds})$.

These CVs determines how long the BlocD8 waits to show unoccupied after the block actually becomes unoccupied.

4.4 Decoder Configuration

CV9 - Configuration.

This CV determines the configuration which consist of only one option.

Ops Mode Programming. Allows Operations mode (On the Main) programming using a Loco address to be enabled all the time. Programming this CV to a value of one (1) will set this option. See section 4.10.

4.5 Status Report

CV10 - Status report. Default is one (1).

This CV provides options for sending the state of all inputs on the serial bus.

Status Report CV	Value	Select
No options	0	
Option 1 - Send input state at power on enabled (default)	1	
Option 2 - Not used	-	
Option 3 - Interrogate input state enabled	4	
Program this value into the status report CV		

Option 1 - Input state messages are sent on the serial bus at power on.

Option 2 - N/A

Option 3 - Input state messages are sent on the serial bus when a Digitrax interrogation command is received.

4.6 Input Control

These CVs determine what action the inputs will have when a block state changes. Normally the action causes block status (sensor) messages to sent. However, for special applications, other actions can be programmed.

Unless you understand these special features, it is recommended that they not be changed. Use "Smart" programming to change addresses.

For each input there is a primary and secondary address and type. One or two messages can be sent on the serial bus when a block state changes. If an address greater than 255 is needed then use the address adder. The address adder value represents a number that is added to the address value to give the 'actual' address. See section 7 for CV numbers.

47	Route	Execute	Address
4.1	noute	LXCCUIC	Auul Coo

These CVs determine the top or execute address of a route. Each top address is completely independent of an input address. A route is executed when a message from any source on the serial bus including those from the BlocD8 or computers matches the top address, message type and state for that route. When a route is executed, turnout commands are sent for each cell containing an address.

4.8 Route Cell Address

These CVs determine the address in a route cell. When a route is executed all cell addresses are sent one at a time. For all addresses in a route to be sent there must be no empty cells between cells with addresses.

Input Control			
Address CV	Value	Select	
Address	1 - 255		
Program this value into the appropriate address CV			
Type CV	Value	Select	
Invert the normal state	128	Select	Select
Normal state	0		one
Message type, sensor	32		Select
Message type, feedback (actual switch position)	16		
Message type, switch (commanded switch position)	0		one
Address adder (see the address adder table for amount to add)	0 - 9		
Program this value into the appropriate type CV			
Transition CV (Default = 3, use for secondary message)	Value	Select	
Send message on change transition	15	001001	Select
Send message on hi to low transition	11		
Send message on low to hi transition	7		
Disable secondary message	3		One
Program this value into the appropriate transition CV			

Route Top (Execute) Address			1
Address CV	Value	Select	1
Address	1 - 255		1
Program this value into the appropriate address CV)
]
Type CV	Value	Select	
Close	64		Sele
Throw	0] one
Execution type, sensor	32		Sele
Execution type, switch (turnout command)	0		one
Address adder (see the address adder table for amount to add)	0 - 9]
Program this value into the appropriate type CV			1

Route Cell Address								
Address CV	Value	Select)					
Address	1 - 255)					
Program this value into the appropriate address CV)					
)					
Type CV	Value	Select	Ì					
Close	64		Select					
	64 0		Select one					
Close Throw Address adder (see the address adder table for amount to add)	64 0 0 - 9							

16

20

4.9 Send Address Delay

CV11 - Send address time delay, value 0 to 255. This CV determines the time delay the BlocD8 waits before sending the next address in a route.

Some switch machine drivers require a time delay between switch activation.

The delay is the CV11 value x 0.25 seconds.

4.10 Operations Mode Loco Address

CV1 - Ops mode address, a value of 1 to 127. Default is one (1).

This CV sets the operations mode program address. This address is used ONLY for programming and has NOTHING to do with normal operation. This allows programming the BlocD8 just like you would a loco in ops mode. This is a loco 2 digit address and therefore must be unique among locomotive addresses. Ops mode must be enabled to use this address for programming on the main. The programming track is not required once this address and ops mode is enabled.

CV11 Value

Delay (sec)

Delay between sending route addresses

0

0.25

TIP: If the "Smart" program button is pressed when power is turned on, ops mode is enable until power is removed. Useful if you do not want to have ops mode enabled all the time.

5 Connections

5.1 Power

The BlocD8 can be powered from the track (16 volts max) or a filtered DC voltage (12 VDC, 35mA) power supply. Most analog 'Power Packs' will not work because they do not provide smooth (filtered) DC power. The BlocD8 power connector is non polarized and either terminal can be connected to plus or minus of the DC power supply. The power supply should be isolated from the system ground. That is, not connected to ground (booster ground, house wiring ground, etc). When multiple BlocD8 s are used they can be all connected to one power supply. The power supply must be able to supply the current for all the BlocD8s. The plus and minus of the power supply must be connected to the same power power terminal on each BlocD8.

5.2 Track Block Sensors

There is no electrical connection to the sensors. They are completely isolated. They have a hole in them to pass a wire that carries the track current. See diagram in section 1. Maximum of one pass if the sensor is labeled PE-51687. Maximum continuous current 3 amps.

5.3 Output Drive

The outputs are open collector and can drive LEDs and other low current devices such as low current relays. Maximum current is 50 mA.

5.4 10 PIN Output

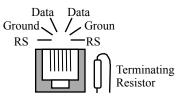
Connections can be made using our terminal strip adapter (TSA) or our Connector Cable Kit. You can build your own by using flat ribbon cable Insulation Displacement (IDC) and connectors from Jameco. The mating connector is #138376. 10 ft of multicolor flat ribbon cable is #639672. Pins 1-4 are outputs for detectors 1-4. Pins 7-10 are outputs for detectors 5-8. See the diagram on the front page for connector location.



5.5 Serial Bus

The BlocD8 has two RJ12 connectors for ease in making connections between devices. In a Digitrax system the data pins are LocoNet® and the RS pins are Rail Sync. RS is not used by the BlocD8. In a systems when more than 10 Team Digital devices with a serial bus are used the bus terminating resistor lead should be cut on any additional devices.



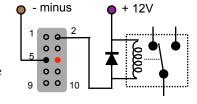


Warning: This bus IS NOT compatible with other systems 6 pin connectors i.e. NCE, MRC etc.

6 Applications

6.1 Relay drive


The BlocD8 outputs can drive a relay with a low current coil. The relay shown has a coil current of 30 mA and a contact rating of 10 amps (Digikey PB380-ND). A clamping diode (1N4148) is required when driving a relay to suppress the voltage spike. Example shows relay connected to output 2, pin 2.



6.2 Routes

The BlocD8 supports eight routes which requires the use of the serial bus. Each route has eight cells. There is one top or route execution address for each route. A route can be executed by a block sensor or switch type message. When using a block sensor message several turnouts can automatically be alined went a block becomes occupied.

Multiple routes can be executed be having more than one top address the same address. Also a route can execute from other routes (nested). This occurs when a route cell has an address that matches the top address of another route. **Warning:** Do not create recursive loops. That is, do not have a route executing itself or two routes executing each other.



Route Example								
Route	1	2	3	4	5	6	7	8
Execute address	101 t	101 c	102 t	102 c	103 t			
Address 1	33 t	33 t	33 c	33 c	33 c			
Address 2	36 c	36 t	34 c	34 t	34 t			
Address 3				35 t	35 c			
Address 4								
Address 5								
Address 6								
Address 7								
Address 8								

Otherwise various unexplained problems will occur. The diagram shows an example of five routes using four switches. The route CV values were determined using the information in sections 4.6 and 4.7.

7 Summary of Configuration Variables

1 Ops Mode Loco Address	CV#	Function/Default Value		CV#	Function/Default Value	1	CV#	Function/Default Value	1
2	-		1	_		12	_		0
3	-	•		-	,		_	•	0
Seerved	-		-						0
6	-		-	63		_	_	•	0
The National Continuation Contin	5	reserved	-	64	Output 1 Address	1	123		0
7 Manufacturer Version No. - 66 reserved - 125 Route 7 To Address Adder 9 Decoder Configuration 0 68 Output 2 Type & Address Adder 2 126 Route 8 To Address Adder 1 1 1 1 1 1 1 1 1	6	reserved	-	65	Output 1 Type & Address Adder	32	124	Route 7 Top Address	0
9 Decoder Configuration	7	Manufacturer Version No.	-	66		-	125	•	0
10 Satus Report	8	Manufacturer ID	25	67	Output 2 Address	2	126	Route 8 Top Address	0
11 Route send delay	9	Decoder Configuration	0	68	Output 2 Type & Address Adder	32	127	Route 8 Top Address Adder	0
12 reserved	10	Status Report	1	69		-	128	Route 1 Cell 1 Address	0
13	11	Route send delay	0	70	Output 3 Address	3	129	Route 1 Cell 1 Address Adder	0
14 reserved	12	reserved	-	71	Output 3 Type & Address Adder	32	130	Route 1 Cell 2 Address	0
15 Input 1 Address - 74 Output 4 Type & Address Adder 32 33 Route 1 Cell 3 Address Adder 16 Input 1 Type & Address Adder 160 76 Output 5 Address 5 135 Route 1 Cell 4 Address Adder 18 Input 1 Type & Address Adder 160 76 Output 5 Address Adder 32 136 Route 1 Cell 4 Address Adder 18 Input 1 Transition 3 77 Output 5 Type & Address Adder 32 136 Route 1 Cell 4 Address Adder 18 Input 1 Transition 3 77 Output 5 Type & Address Adder 32 136 Route 1 Cell 5 Address Adder 20 Input 1 Sec Type & Address Adder 0 79 Output 6 Address 6 138 Route 1 Cell 6 Address Adder 20 Input 2 Address Addres 2 80 Output 6 Type & Address Adder 32 138 Route 1 Cell 6 Address Adder 22 Input 2 Type & Address Addres 160 81 reserved - 140 Route 1 Cell 7 Address 22 Input 2 Type & Address Addres 160 81 reserved - 140 Route 1 Cell 7 Address 24 Input 2 Escondary Address 3 82 Output 7 Address 41 Route 1 Cell 7 Address Adder 140 Input 2 Esc Type & Address Adder 0 84 reserved - 143 Route 1 Cell 8 Address Adder 140 Input 2 Esc Type & Address Adder 160 86 Output 8 Type & Address Adder 32 145 Route 1 Cell 8 Address Adder 140 Input 3 Type & Address Adder 160 86 Output 8 Type & Address Adder 32 145 Route 2 Cell 1 Address Adder 140 Input 3 Type & Address Adder 160 88 reserved - 146 Route 2 Cell 2 Address Adder 140 Input 3 Tansilion 3 87 reserved - 147 Route 2 Cell 2 Address Adder 140 Input 3 Tansilion 3 87 reserved - 148 Route 2 Cell 2 Address Adder 140 Input 3 Exc Type & Address Adder 160 98 reserved - 148 Route 2 Cell 3 Address Adder 140 Input 4 Type & Address Adder 160 98 reserved - 150 Route 2 Cell 3 Address Adder 140 Input 4 Secondary Address 5 95 reserved - 151 Route 2 Cell 5 Address Adder 140 Input 5 Route 2 Cell 5 Address Adder 150 Route 2 Cel	13	reserved	-	72	reserved	-	131	Route 1 Cell 2 Address Adder	0
15 Input 1 Address	14	reserved	-	73	Output 4 Address	4	132	Route 1 Cell 3 Address	0
17 Input 1 Type & Address Adder 160 76 Output 5 Type & Address Adder 32 136 Route 1 Cell 4 Address Adder 16 Input 1 Transition 3 77 Output 5 Type & Address Adder 32 136 Route 1 Cell 5 Address Adder 20 Input 1 Sec Type & Address Adder 0 79 Output 6 Address 6 138 Route 1 Cell 5 Address Adder 20 Input 1 Sec Type & Address Adder 0 79 Output 6 Address 6 138 Route 1 Cell 6 Address Adder 21 Input 2 Address 2 80 Output 6 Type & Address Adder 32 139 Route 1 Cell 6 Address Adder 22 Input 2 Type & Address Adder 160 81 reserved - 140 Route 1 Cell 7 Address Adder 23 Input 2 Transition 3 82 Output 7 Address Adder - 140 Route 1 Cell 7 Address Adder 24 Input 2 Sec Type & Address Adder 0 84 reserved - 143 Route 1 Cell 7 Address Adder 24 Input 2 Sec Type & Address Adder 0 84 reserved - 143 Route 1 Cell 8 Address 25 Input 3 Sec Address Adder 160 86 Output 8 Address 8 144 Route 2 Cell 1 Address 27 Input 3 Type & Address Adder 160 86 Output 8 Address 8 144 Route 2 Cell 1 Address 28 Input 3 Transition 3 87 reserved - 146 Route 2 Cell 2 Address Adder 32 Input 3 Yepe & Address Adder 0 88 reserved - 148 Route 2 Cell 2 Address Adder 30 Input 3 Kec Type & Address Adder 0 89 reserved - 148 Route 2 Cell 2 Address Adder 30 Input 3 Kec Type & Address Adder 0 89 reserved - 148 Route 2 Cell 3 Address Adder 32 Input 4 Type & Address Adder 0 91 reserved - 149 Route 2 Cell 4 Address Adder 33 Input 4 Transition 3 92 reserved - 150 Route 2 Cell 4 Address Adder 150 Route 2 Cell 5 Address Adder 150 Route 2 Cell 6 Address Adder 150 Route	15	reserved	-	74	Output 4 Type & Address Adder	32	133	Route 1 Cell 3 Address Adder	0
18	16	Input 1 Address	1	75	reserved	-	134	Route 1 Cell 4 Address	0
19	17	Input 1 Type & Address Adder	160	76	Output 5 Address	5	135	Route 1 Cell 4 Address Adder	0
20	18	Input 1 Transition	3	77	Output 5 Type & Address Adder	32	136	Route 1 Cell 5 Address	0
22	19	Input 1 Secondary Address	0	78	reserved	-	137	Route 1 Cell 5 Address Adder	0
22	20	Input 1 Sec Type & Address Adder	0	79	Output 6 Address	6	138	Route 1 Cell 6 Address	0
23 Input 2 Transition 3 82 Output 7 Address 7 141 Route 1 Cell 7 Address Adder 24 Input 2 Secondary Address 0 83 Output 7 Type & Address Adder 32 142 Route 1 Cell 8 Address Adder 26 Input 3 Address 3 85 Output 8 Address Adder 143 Route 1 Cell 8 Address Adder 26 Input 3 Address 3 85 Output 8 Address Adder 32 145 Route 2 Cell 1 Address Adder 26 Input 3 Transition 3 87 reserved 144 Route 2 Cell 1 Address Adder 27 Input 3 Transition 3 87 reserved 146 Route 2 Cell 2 Address Adder 28 Input 3 Transition 3 87 reserved 147 Route 2 Cell 2 Address Adder 29 Input 3 Secondary Address 4 90 reserved 147 Route 2 Cell 2 Address Adder 30 Input 3 Sec Type & Address Adder 160 91 reserved 148 Route 2 Cell 2 Address Adder 30 Input 4 Type & Address Adder 160 91 reserved 149 Route 2 Cell 3 Address Adder 32 Input 4 Type & Address Adder 160 91 reserved 150 Route 2 Cell 3 Address Adder 33 Input 4 Transition 3 92 reserved 150 Route 2 Cell 4 Address 34 Input 4 Secondary Address 0 93 reserved 153 Route 2 Cell 5 Address Adder 36 Input 4 Secondary Address 5 95 reserved 153 Route 2 Cell 5 Address Adder 37 Input 5 Type & Address Adder 160 96 reserved 153 Route 2 Cell 6 Address Adder 38 Input 5 Transition 3 97 reserved 156 Route 2 Cell 6 Address Adder 39 reserved 156 Route 2 Cell 7 Address Adder 160 96 reserved 156 Route 2 Cell 7 Address Adder 160 96 reserved 156 Route 2 Cell 8 Address Adder 160 96 reserved 158 Route 2 Cell 8 Address Adder 160 160 reserved 158 Route 2 Cell 8 Address Adder 160 160 Reserved 158 Route 2 Cell 8 Address Adder 160 160 Reserved 158 Route 2 Cell 8 Address Adder 160 160 Reserved 158 Route 2 Cell 8 Address Adder 160 Route 3 Cell 4 Address Adder 160 160 Reserved 168 Route 3 Cell 4 Address Adder 160 Rout	21	Input 2 Address	2	80	Output 6 Type & Address Adder	32	139	Route 1 Cell 6 Address Adder	0
24 Input 2 Secondary Address 0 83 Output 7 Type & Address Adder 32 142 Route 1 Cell 8 Address Adder 25 Input 3 Sec Type & Address Adder 160 86 Output 8 Type & Address Adder 32 145 Route 1 Cell 8 Address Adder 26 Input 3 Type & Address Adder 160 86 Output 8 Type & Address Adder 32 145 Route 2 Cell 1 Address Adder 28 Input 3 Transition 3 87 reserved 146 Route 2 Cell 1 Address Adder 28 Input 3 Transition 3 87 reserved 146 Route 2 Cell 2 Address Adder 28 Input 3 Secondary Address 0 88 reserved 144 Route 2 Cell 2 Address Adder 30 Input 3 Sec Type & Address Adder 0 89 reserved 148 Route 2 Cell 3 Address Adder 30 Input 4 Address 4 90 reserved 149 Route 2 Cell 3 Address Adder 31 Input 4 Address 4 90 reserved 149 Route 2 Cell 3 Address Adder 32 Input 4 Type & Address Adder 160 91 reserved 150 Route 2 Cell 4 Address Adder 33 Input 4 Secondary Address 0 93 reserved 155 Route 2 Cell 4 Address Adder 36 Input 4 Secondary Address 0 93 reserved 155 Route 2 Cell 5 Address Adder 36 Input 4 Secondary Address 5 95 reserved 155 Route 2 Cell 5 Address Adder 36 Input 5 Type & Address Adder 160 96 reserved 155 Route 2 Cell 6 Address Adder 38 Input 5 Type & Address Adder 160 96 reserved 155 Route 2 Cell 6 Address Adder 38 Input 5 Type & Address Adder 160 96 reserved 155 Route 2 Cell 7 Address 155 Route 2 Cell 8 Address Adder 155 Route 2 Cell 8 Add	22	Input 2 Type & Address Adder	160	81	reserved	-	140	Route 1 Cell 7 Address	0
25 Input 2 Sec Type & Address Adder 0	23	Input 2 Transition	3	82	Output 7 Address	7	141	Route 1 Cell 7 Address Adder	0
26	24	Input 2 Secondary Address	0	83	Output 7 Type & Address Adder	32	142	Route 1 Cell 8 Address	0
Input 3 Type & Address Adder 160 86 Output 8 Type & Address Adder 32 145 Route 2 Cell 1 Address Adder 28 Input 3 Transition 3 87 reserved - 146 Route 2 Cell 2 Address 29 Input 3 Secondary Address 0 88 reserved - 147 Route 2 Cell 2 Address Adder 30 Input 3 Sec Type & Address Adder 0 89 reserved - 148 Route 2 Cell 3 Address Adder 31 Input 4 Address 4 90 reserved - 149 Route 2 Cell 3 Address Adder 32 Input 4 Type & Address Adder 160 91 reserved - 150 Route 2 Cell 4 Address Adder 33 Input 4 Transition 3 92 reserved - 151 Route 2 Cell 4 Address Adder 34 Input 4 Secondary Address 0 93 reserved - 152 Route 2 Cell 5 Address Adder 36 Input 4 Secondary Address 0 94 reserved - 153 Route 2 Cell 5 Address Adder 36 Input 5 Type & Address Adder 160 96 reserved - 154 Route 2 Cell 6 Address Adder 37 Input 5 Type & Address Adder 160 96 reserved - 155 Route 2 Cell 6 Address Adder 38 Input 5 Type & Address Adder 160 96 reserved - 155 Route 2 Cell 6 Address Adder 39 Input 5 Type & Address Adder 160 96 reserved - 156 Route 2 Cell 7 Address Adder 160 96 reserved - 157 Route 2 Cell 7 Address Adder 160	25	Input 2 Sec Type & Address Adder	0	84	reserved	-	143	Route 1 Cell 8 Address Adder	0
28	26	Input 3 Address	3	85	Output 8 Address	8	144	Route 2 Cell 1 Address	0
Input 3 Sec Type & Address Adder 0 89 reserved - 147 Route 2 Cell 2 Address Adder 30 Input 3 Sec Type & Address Adder 0 89 reserved - 148 Route 2 Cell 3 Address 31 Input 4 Address 4 90 reserved - 149 Route 2 Cell 3 Address Adder 32 Input 4 Type & Address Adder 160 91 reserved - 150 Route 2 Cell 3 Address Adder 33 Input 4 Transition 3 92 reserved - 151 Route 2 Cell 4 Address Adder 34 Input 4 Secondary Address 0 93 reserved - 152 Route 2 Cell 5 Address Adder 35 Input 4 Sec Type & Address Adder 0 94 reserved - 153 Route 2 Cell 5 Address Adder 36 Input 5 Type & Address Adder 160 96 reserved - 154 Route 2 Cell 6 Address Adder 37 Input 5 Type & Address Adder 160 96 reserved - 155 Route 2 Cell 6 Address Adder 38 Input 5 Transition 3 97 reserved - 156 Route 2 Cell 7 Address Adder 39 Input 5 Secondary Address 0 98 reserved - 156 Route 2 Cell 7 Address Adder 40 Input 5 Sec Type & Address Adder 0 99 reserved - 158 Route 2 Cell 7 Address Adder 41 Input 6 Address 6 100 reserved - 158 Route 2 Cell 8 Address Adder 42 Input 6 Type & Address Adder 160 101 reserved - 158 Route 2 Cell 8 Address Adder 42 Input 6 Transition 3 102 reserved - 150 Route 3 Cell 1 Address Adder 44 Input 6 Sec Type & Address Adder 160 101 reserved - 160 Route 3 Cell 1 Address Adder 45 Input 6 Sec Type & Address Adder 160 101 reserved - 161 Route 3 Cell 2 Address Adder 46 Input 7 Type & Address Adder 160 106 reserved - 163 Route 3 Cell 2 Address Adder 160 106 reserved - 164 Route 3 Cell 3 Address Adder 160 106 reserved - 165 Route 3 Cell 3 Address Adder 160 106 reserved - 166 Route 3 Cell 4 Address 160 107 reserved - 167 Route 3 Cell 5 Address Adder 160 107 reserved - 168 Route 3 Cell 6 Address Adder 160 108 reserved - 167 Route 3 Cell 6 Address Adder 160 109 reserve	27	Input 3 Type & Address Adder	160	86	Output 8 Type & Address Adder	32	145	Route 2 Cell 1 Address Adder	0
Input 3 Sec Type & Address Adder 0 89 reserved - 148 Route 2 Cell 3 Address	28	Input 3 Transition	3	87	reserved	-	146	Route 2 Cell 2 Address	0
Input 4 Address 4 90 reserved - 149 Route 2 Cell 3 Address Adder 32 Input 4 Type & Address Adder 160 91 reserved - 150 Route 2 Cell 4 Address Adder 33 Input 4 Transition 3 92 reserved - 151 Route 2 Cell 4 Address Adder 34 Input 4 Secondary Address 0 93 reserved - 152 Route 2 Cell 5 Address Adder 35 Input 4 Secondary Address 0 94 reserved - 152 Route 2 Cell 5 Address Adder 36 Input 5 Address 5 95 reserved - 153 Route 2 Cell 6 Address Adder 37 Input 5 Type & Address Adder 160 96 reserved - 155 Route 2 Cell 6 Address Adder 38 Input 5 Transition 3 97 reserved - 155 Route 2 Cell 6 Address Adder 38 Input 5 Secondary Address 0 98 reserved - 155 Route 2 Cell 7 Address 39 Input 5 Secondary Address 0 98 reserved - 157 Route 2 Cell 7 Address Adder 40 Input 6 Address Adder 0 99 reserved - 158 Route 2 Cell 8 Address Adder 41 Input 6 Address 6 100 reserved - 159 Route 2 Cell 8 Address Adder 42 Input 6 Type & Address Adder 160 101 reserved - 159 Route 2 Cell 8 Address Adder 44 Input 6 Transition 3 102 reserved - 160 Route 3 Cell 1 Address 43 Input 6 Transition 3 102 reserved - 161 Route 3 Cell 1 Address 44 Input 6 Secondary Address 0 103 reserved - 162 Route 3 Cell 2 Address Adder 45 Input 6 Secondary Address 7 105 reserved - 163 Route 3 Cell 2 Address Adder 46 Input 7 Type & Address Adder 160 106 reserved - 163 Route 3 Cell 3 Address Adder 47 Input 7 Type & Address Adder 160 106 reserved - 165 Route 3 Cell 3 Address Adder 160 107 reserved - 166 Route 3 Cell 3 Address Adder 160 Input 7 Type & Address Adder 160 106 reserved - 166 Route 3 Cell 3 Address Adder 160 Input 7 Type & Address Adder 160 106 reserved - 168 Route 3 Cell 3 Address Adder 160 Input 7 Secondary Address 8 110 reserved - 168 Route 3 Cell 5 Address Ad	29	Input 3 Secondary Address	0	88	reserved	-	147	Route 2 Cell 2 Address Adder	0
Input 4 Type & Address Adder 160 91 reserved - 150 Route 2 Cell 4 Address	30	Input 3 Sec Type & Address Adder	0	89	reserved	-	148	Route 2 Cell 3 Address	0
Input 4 Transition 3 92 reserved - 151 Route 2 Cell 4 Address Adder 10put 4 Sec Type & Address Adder 0 94 reserved - 152 Route 2 Cell 5 Address 152 Route 2 Cell 5 Address 153 Route 2 Cell 5 Address Adder 154 Route 2 Cell 5 Address Adder 154 Route 2 Cell 5 Address Adder 155 Route 2 Cell 6 Address Adder 155 Route 2 Cell 6 Address Adder 156 Route 2 Cell 6 Address Adder 157 Route 2 Cell 6 Address Adder 158 Route 2 Cell 7 Address Adder 159 Route 2 Cell 8 Address Adder 158 Route 2 Cell 8 Address Adder 159 Route 3 Cell 2 Address Adder 150 Route 3 Cell 3 Address Adder 150 Route 3 Cell 3 Address Adder 150 Route 3 Cell 3 Address Adder 150 Route 3 Cell 4 Address Adder 150 Route 3 Cell 5 Address Adder 150 Route 3 Cell 5 Address Adder 150 Route 3 Cell 5 Address Adder 150 Route 3 Cell 6 Address	31	Input 4 Address	4	90	reserved	-	149	Route 2 Cell 3 Address Adder	0
Input 4 Secondary Address	32	Input 4 Type & Address Adder	160	91	reserved	-	150	Route 2 Cell 4 Address	0
35	33	Input 4 Transition	3	92	reserved	-	151	Route 2 Cell 4 Address Adder	0
Input 5 Address	34	Input 4 Secondary Address	0	93	reserved	-	152	Route 2 Cell 5 Address	0
37 Input 5 Type & Address Adder 160 96 reserved - 155 Route 2 Cell 6 Address Adder 38 Input 5 Transition 3 97 reserved - 156 Route 2 Cell 7 Address 39 Input 5 Secondary Address 0 98 reserved - 157 Route 2 Cell 7 Address Adder 40 Input 5 Sec Type & Address Adder 0 99 reserved - 158 Route 2 Cell 8 Address 41 Input 6 Address 6 100 reserved - 158 Route 2 Cell 8 Address 41 Input 6 Type & Address Adder 160 101 reserved - 160 Route 3 Cell 1 Address 42 Input 6 Type & Address Adder 160 101 reserved - 161 Route 3 Cell 1 Address 43 Input 6 Transition 3 102 reserved - 161 Route 3 Cell 2 Address 44 Input 6 Secondary Address 0 103 reserved - 162 Route 3 Cell 2 Address 45 Input 6 Sec Type & Address Adder 0 104 reserved - 163 Route 3 Cell 2 Address 46 Input 7 Address 7 105 reserved - 164 Route 3 Cell 3 Address 47 Input 7 Type & Address Adder 160 106 reserved - 165 Route 3 Cell 3 Address 48 Input 7 Transition 3 107 reserved - 165 Route 3 Cell 3 Address 49 Input 7 Secondary Address 0 108 reserved - 167 Route 3 Cell 4 Address 50 Input 7 Secondary Address 8 110 reserved - 168 Route 3 Cell 5 Address 51 Input 8 Address 8 110 reserved - 169 Route 3 Cell 5 Address 51 Input 8 Type & Address Adder 160 111 reserved - 169 Route 3 Cell 6 Address 51 Input 8 Transition 3 112 Route 1 Top Address 0 171 Route 3 Cell 6 Address 51 Input 8 Secondary Address 0 113 Route 1 Top Address 0 174 Route 3 Cell 7 Address 55 Input 8 Secondary Address 12 115 Route 2 Top Address 0 175 Route 3 Cell 7 Address 56 Input 1 delay x 256 ms 12 116 Route 3 Top Address 0 176 Route 4 Cell 1 Address 56 Input 3 Cell 8 Address Adder 12 116 Route 3 Top Address 0 176 Route 4 Cell 1 Address 56 Input 3 Cell 8 Address Adder 12	35	Input 4 Sec Type & Address Adder	0	94	reserved	-	153	Route 2 Cell 5 Address Adder	0
38 Input 5 Transition 3 97 reserved - 156 Route 2 Cell 7 Address 39 Input 5 Secondary Address 0 98 reserved - 157 Route 2 Cell 7 Address Adder 40 Input 5 Sec Type & Address Adder 0 99 reserved - 158 Route 2 Cell 8 Address 41 Input 6 Address 6 100 reserved - 159 Route 2 Cell 8 Address Adder 42 Input 6 Type & Address Adder 160 101 reserved - 160 Route 3 Cell 1 Address 43 Input 6 Transition 3 102 reserved - 161 Route 3 Cell 2 Address Adder 44 Input 6 Secondary Address 0 103 reserved - 162 Route 3 Cell 2 Address Adder 45 Input 6 Sec Type & Address Adder 0 104 reserved - 163 Route 3 Cell 2 Address Adder 46 Input 7 Address 7 105 reserved - 164 Route 3 Cell 3 Address Adder 47 Input 7 Type & Address Adder 160 106 reserved - 165 Route 3 Cell 3 Address Adder 48 Input 7 Transition 3 107 reserved - 166 Route 3 Cell 4 Address 49 Input 7 Secondary Address 0 108 reserved - 167 Route 3 Cell 4 Address 50 Input 7 Sec Type & Address Adder 0 109 reserved - 167 Route 3 Cell 5 Address 51 Input 8 Address 8 110 reserved - 168 Route 3 Cell 5 Address 52 Input 8 Type & Address Adder 160 111 reserved - 169 Route 3 Cell 5 Address 53 Input 8 Transition 3 112 Route 1 Top Address 0 171 Route 3 Cell 6 Address 54 Input 8 Secondary Address 0 113 Route 1 Top Address 0 174 Route 3 Cell 7 Address 55 Input 8 Sec Type & Address Adder 0 114 Route 2 Top Address Adder 0 174 Route 3 Cell 8 Address 56 Input 1 delay x 256 ms 12 115 Route 3 Top Address Adder 0 176 Route 4 Cell 1 Address 57 Input 2 delay x 256 ms 12 116 Route 3 Top Address Adder 0 176 Route 4 Cell 1 Address 58 Input 3 delay x 256 ms 12 116 Route 3 Top Address Adder 0 176 Route 4 Cell 1 Address 58 Input 3 delay x 256 ms 12 117 Route 3 Top Address Adder	36	Input 5 Address	5	95	reserved	-	154	Route 2 Cell 6 Address	0
19	37	Input 5 Type & Address Adder	160	96	reserved	-	155	Route 2 Cell 6 Address Adder	0
40 Input 5 Sec Type & Address Adder 0 99 reserved - 158 Route 2 Cell 8 Address 41 Input 6 Address 6 100 reserved - 159 Route 2 Cell 8 Address Adder 42 Input 6 Type & Address Adder 160 101 reserved - 160 Route 3 Cell 1 Address 43 Input 6 Transition 3 102 reserved - 161 Route 3 Cell 2 Address Adder 44 Input 6 Secondary Address 0 103 reserved - 162 Route 3 Cell 2 Address Adder 45 Input 6 Sec Type & Address Adder 0 104 reserved - 163 Route 3 Cell 2 Address Adder 46 Input 7 Address 7 105 reserved - 164 Route 3 Cell 3 Address Adder 47 Input 7 Type & Address Adder 160 106 reserved - 165 Route 3 Cell 3 Address Adder 48 Input 7 Transition 3 107 reserved - 166 Route 3 Cell 4 Address 49 Input 7 Secondary Address 0 108 reserved - 167 Route 3 Cell 4 Address Adder 50 Input 7 Sec Type & Address Adder 0 109 reserved - 168 Route 3 Cell 5 Address Adder 50 Input 8 Address 8 110 reserved - 169 Route 3 Cell 5 Address Adder 51 Input 8 Type & Address Adder 160 111 reserved - 170 Route 3 Cell 6 Address Adder 52 Input 8 Type & Address Adder 160 111 reserved - 170 Route 3 Cell 6 Address Adder 53 Input 8 Transition 3 112 Route 1 Top Address 0 171 Route 3 Cell 7 Address Adder 54 Input 8 Secondary Address 0 113 Route 1 Top Address 0 172 Route 3 Cell 7 Address Adder 55 Input 8 Sec Type & Address Adder 0 114 Route 2 Top Address Adder 0 174 Route 3 Cell 8 Address Adder 56 Input 2 delay x 256 ms 12 115 Route 3 Top Address Adder 0 176 Route 4 Cell 1 Address 58 Input 3 delay x 256 ms 12 116 Route 3 Top Address Adder 0 176 Route 4 Cell 1 Address	38	Input 5 Transition	3	97	reserved	-	156	Route 2 Cell 7 Address	0
41 Input 6 Address 6 100 reserved - 159 Route 2 Cell 8 Address Adder 42 Input 6 Type & Address Adder 160 101 reserved - 160 Route 3 Cell 1 Address 43 Input 6 Transition 3 102 reserved - 161 Route 3 Cell 1 Address Adder 44 Input 6 Sec Type & Address Adder 0 103 reserved - 162 Route 3 Cell 2 Address Adder 45 Input 6 Sec Type & Address Adder 0 104 reserved - 163 Route 3 Cell 2 Address Adder 46 Input 7 Address 7 105 reserved - 164 Route 3 Cell 3 Address Adder 47 Input 7 Type & Address Adder 160 106 reserved - 165 Route 3 Cell 3 Address Adder 48 Input 7 Transition 3 107 reserved - 166 Route 3 Cell 4 Address Adder 50 Input 7 Sec Type & Address Adder 0 108 reserved - 167	39	Input 5 Secondary Address	0	98	reserved	-			0
42 Input 6 Type & Address Adder 160 101 reserved - 160 Route 3 Cell 1 Address 43 Input 6 Transition 3 102 reserved - 161 Route 3 Cell 1 Address Adder 44 Input 6 Sec Ondary Address 0 103 reserved - 162 Route 3 Cell 2 Address Adder 45 Input 6 Sec Type & Address Adder 0 104 reserved - 163 Route 3 Cell 2 Address Adder 46 Input 7 Address 7 105 reserved - 164 Route 3 Cell 3 Address Adder 47 Input 7 Type & Address Adder 160 106 reserved - 165 Route 3 Cell 3 Address Adder 48 Input 7 Transition 3 107 reserved - 166 Route 3 Cell 4 Address 49 Input 7 Sec Type & Address Adder 0 109 reserved - 167 Route 3 Cell 4 Address Adder 50 Input 8 Address 8 110 reserved - 168 Rou	40	Input 5 Sec Type & Address Adder	0	99	reserved	-	158	Route 2 Cell 8 Address	0
43 Input 6 Transition 3 102 reserved - 161 Route 3 Cell 1 Address Adder 44 Input 6 Secondary Address 0 103 reserved - 162 Route 3 Cell 2 Address 45 Input 6 Sec Type & Address Adder 0 104 reserved - 163 Route 3 Cell 2 Address Adder 46 Input 7 Address 7 105 reserved - 164 Route 3 Cell 3 Address Adder 47 Input 7 Type & Address Adder 160 106 reserved - 165 Route 3 Cell 3 Address Adder 48 Input 7 Transition 3 107 reserved - 166 Route 3 Cell 4 Address 49 Input 7 Secondary Address 0 108 reserved - 167 Route 3 Cell 4 Address Adder 50 Input 7 Sec Type & Address Adder 0 109 reserved - 168 Route 3 Cell 5 Address Adder 51 Input 8 Address 8 110 reserved - 169 Route 3 C	41	Input 6 Address	6	100	reserved	-	159	Route 2 Cell 8 Address Adder	0
44 Input 6 Secondary Address 0 103 reserved - 162 Route 3 Cell 2 Address 45 Input 6 Sec Type & Address Adder 0 104 reserved - 163 Route 3 Cell 2 Address Adder 46 Input 7 Address 7 105 reserved - 164 Route 3 Cell 3 Address 47 Input 7 Type & Address Adder 160 106 reserved - 165 Route 3 Cell 4 Address 48 Input 7 Transition 3 107 reserved - 166 Route 3 Cell 4 Address 49 Input 7 Secondary Address 0 108 reserved - 167 Route 3 Cell 4 Address 50 Input 7 Sec Type & Address Adder 0 109 reserved - 168 Route 3 Cell 5 Address 51 Input 8 Address 8 110 reserved - 169 Route 3 Cell 5 Address 52 Input 8 Transition 3 112 Route 1 Top Address 0 171 Route 3 Cell 6 Address 53 Input 8 Secondary Address 0 113 Route 1 To	-			101			160		0
45 Input 6 Sec Type & Address Adder 0 104 reserved - 163 Route 3 Cell 2 Address Adder 46 Input 7 Address 7 105 reserved - 164 Route 3 Cell 3 Address 47 Input 7 Type & Address Adder 160 106 reserved - 165 Route 3 Cell 3 Address Adder 48 Input 7 Transition 3 107 reserved - 166 Route 3 Cell 4 Address 49 Input 7 Secondary Address 0 108 reserved - 167 Route 3 Cell 4 Address 50 Input 7 Sec Type & Address Adder 0 109 reserved - 168 Route 3 Cell 4 Address 51 Input 8 Address 8 110 reserved - 168 Route 3 Cell 5 Address 52 Input 8 Type & Address Adder 160 111 reserved - 170 Route 3 Cell 6 Address 53 Input 8 Transition 3 112 Route 1 Top Address 0 171 Route 3 Cell 6 Ad	-	-	3	102	reserved	-	161	Route 3 Cell 1 Address Adder	0
46 Input 7 Address 7 105 reserved - 164 Route 3 Cell 3 Address 47 Input 7 Type & Address Adder 160 106 reserved - 165 Route 3 Cell 3 Address Adder 48 Input 7 Transition 3 107 reserved - 166 Route 3 Cell 4 Address 49 Input 7 Secondary Address 0 108 reserved - 167 Route 3 Cell 4 Address Adder 50 Input 7 Sec Type & Address Adder 0 109 reserved - 168 Route 3 Cell 4 Address Adder 51 Input 8 Address 8 110 reserved - 168 Route 3 Cell 5 Address 52 Input 8 Type & Address Adder 160 111 reserved - 170 Route 3 Cell 6 Address 53 Input 8 Transition 3 112 Route 1 Top Address 0 171 Route 3 Cell 6 Address Adder 54 Input 8 Secondary Address 0 113 Route 1 Top Address Adder 0 172 Route 3 Cell 7 Address 55 Input 1 delay x 256 ms 12 <t< td=""><td>44</td><td>Input 6 Secondary Address</td><td>0</td><td>103</td><td>reserved</td><td>-</td><td>162</td><td></td><td>0</td></t<>	44	Input 6 Secondary Address	0	103	reserved	-	162		0
47 Input 7 Type & Address Adder 160 106 reserved - 165 Route 3 Cell 3 Address Adder 48 Input 7 Transition 3 107 reserved - 166 Route 3 Cell 4 Address 49 Input 7 Sec Type & Address 0 108 reserved - 167 Route 3 Cell 4 Address Adder 50 Input 7 Sec Type & Address Adder 0 109 reserved - 168 Route 3 Cell 5 Address Adder 51 Input 8 Address 8 110 reserved - 169 Route 3 Cell 5 Address Adder 52 Input 8 Type & Address Adder 160 111 reserved - 170 Route 3 Cell 6 Address 53 Input 8 Transition 3 112 Route 1 Top Address 0 171 Route 3 Cell 6 Address Adder 54 Input 8 Secondary Address 0 113 Route 1 Top Address Adder 0 172 Route 3 Cell 7 Address 55 Input 8 Sec Type & Address Adder 0 114 Route 2 Top Address Adder 0 174 Route 3 Cell 8 Address 56 Input 1 delay				104	reserved		163		0
48 Input 7 Transition 3 107 reserved - 166 Route 3 Cell 4 Address 49 Input 7 Secondary Address 0 108 reserved - 167 Route 3 Cell 4 Address Adder 50 Input 7 Sec Type & Address Adder 0 109 reserved - 168 Route 3 Cell 5 Address 51 Input 8 Address 8 110 reserved - 169 Route 3 Cell 5 Address 52 Input 8 Type & Address Adder 160 111 reserved - 170 Route 3 Cell 6 Address Adder 53 Input 8 Transition 3 112 Route 1 Top Address 0 171 Route 3 Cell 6 Address Adder 54 Input 8 Secondary Address 0 113 Route 1 Top Address Adder 0 172 Route 3 Cell 7 Address 55 Input 8 Sec Type & Address Adder 0 114 Route 2 Top Address 0 173 Route 3 Cell 8 Address 56 Input 1 delay x 256 ms 12 115 Route 2 Top Address 0	46	·	7	105	reserved	-	164		0
49 Input 7 Secondary Address 0 108 reserved - 167 Route 3 Cell 4 Address Adder 50 Input 7 Sec Type & Address Adder 0 109 reserved - 168 Route 3 Cell 5 Address 51 Input 8 Address 8 110 reserved - 169 Route 3 Cell 5 Address Adder 52 Input 8 Type & Address Adder 160 111 reserved - 170 Route 3 Cell 6 Address Adder 53 Input 8 Transition 3 112 Route 1 Top Address 0 171 Route 3 Cell 6 Address Adder 54 Input 8 Secondary Address 0 113 Route 1 Top Address Adder 0 172 Route 3 Cell 7 Address 55 Input 8 Sec Type & Address Adder 0 114 Route 2 Top Address 0 173 Route 3 Cell 8 Address 56 Input 1 delay x 256 ms 12 115 Route 2 Top Address Adder 0 174 Route 3 Cell 8 Address 57 Input 2 delay x 256 ms 12 116 Route 3 Top Addres	47		160	106	reserved	-	165	Route 3 Cell 3 Address Adder	0
50 Input 7 Sec Type & Address Adder 0 109 reserved - 168 Route 3 Cell 5 Address 51 Input 8 Address 8 110 reserved - 169 Route 3 Cell 5 Address Adder 52 Input 8 Type & Address Adder 160 111 reserved - 170 Route 3 Cell 6 Address 53 Input 8 Transition 3 112 Route 1 Top Address 0 171 Route 3 Cell 6 Address Adder 54 Input 8 Secondary Address 0 113 Route 1 Top Address Adder 0 172 Route 3 Cell 7 Address 55 Input 8 Sec Type & Address Adder 0 114 Route 2 Top Address 0 173 Route 3 Cell 7 Address Adder 56 Input 1 delay x 256 ms 12 115 Route 2 Top Address Adder 0 174 Route 3 Cell 8 Address 57 Input 2 delay x 256 ms 12 116 Route 3 Top Address 0 175 Route 4 Cell 1 Address 58 Input 3 delay x 256 ms 12 117 Route 3 Top Add	-		3	107			166	Route 3 Cell 4 Address	0
51 Input 8 Address 8 110 reserved - 169 Route 3 Cell 5 Address Adder 52 Input 8 Type & Address Adder 160 111 reserved - 170 Route 3 Cell 6 Address 53 Input 8 Transition 3 112 Route 1 Top Address 0 171 Route 3 Cell 6 Address Adder 54 Input 8 Secondary Address 0 113 Route 1 Top Address Adder 0 172 Route 3 Cell 7 Address 55 Input 8 Sec Type & Address Adder 0 114 Route 2 Top Address 0 173 Route 3 Cell 8 Address Adder 56 Input 1 delay x 256 ms 12 115 Route 2 Top Address Adder 0 174 Route 3 Cell 8 Address Adder 57 Input 2 delay x 256 ms 12 116 Route 3 Top Address Adder 0 175 Route 4 Cell 1 Address 58 Input 3 delay x 256 ms 12 117 Route 3 Top Address Adder 0 176 Route 4 Cell 1 Address	-		0	108		-	167		0
52 Input 8 Type & Address Adder 160 111 reserved - 170 Route 3 Cell 6 Address 53 Input 8 Transition 3 112 Route 1 Top Address 0 171 Route 3 Cell 6 Address Adder 54 Input 8 Secondary Address 0 113 Route 1 Top Address Adder 0 172 Route 3 Cell 7 Address 55 Input 8 Sec Type & Address Adder 0 114 Route 2 Top Address 0 173 Route 3 Cell 7 Address Adder 56 Input 1 delay x 256 ms 12 115 Route 2 Top Address Adder 0 174 Route 3 Cell 8 Address 57 Input 2 delay x 256 ms 12 116 Route 3 Top Address 0 175 Route 3 Cell 8 Address Adder 58 Input 3 delay x 256 ms 12 117 Route 3 Top Address Adder 0 176 Route 4 Cell 1 Address	-		0	109	reserved		168		0
53 Input 8 Transition 3 112 Route 1 Top Address 0 171 Route 3 Cell 6 Address Adder 54 Input 8 Secondary Address 0 113 Route 1 Top Address Adder 0 172 Route 3 Cell 7 Address 55 Input 8 Sec Type & Address Adder 0 114 Route 2 Top Address 0 173 Route 3 Cell 7 Address Adder 56 Input 1 delay x 256 ms 12 115 Route 2 Top Address Adder 0 174 Route 3 Cell 8 Address 57 Input 2 delay x 256 ms 12 116 Route 3 Top Address 0 175 Route 3 Cell 8 Address Adder 58 Input 3 delay x 256 ms 12 117 Route 3 Top Address Adder 0 176 Route 4 Cell 1 Address	-			110	reserved		169		0
54 Input 8 Secondary Address 0 113 Route 1 Top Address Adder 0 172 Route 3 Cell 7 Address 55 Input 8 Sec Type & Address Adder 0 114 Route 2 Top Address 0 173 Route 3 Cell 7 Address Adder 56 Input 1 delay x 256 ms 12 115 Route 2 Top Address Adder 0 174 Route 3 Cell 8 Address 57 Input 2 delay x 256 ms 12 116 Route 3 Top Address 0 175 Route 3 Cell 8 Address Adder 58 Input 3 delay x 256 ms 12 117 Route 3 Top Address Adder 0 176 Route 4 Cell 1 Address	52			111			170		0
55 Input 8 Sec Type & Address Adder 0 114 Route 2 Top Address 0 173 Route 3 Cell 7 Address Adder 56 Input 1 delay x 256 ms 12 115 Route 2 Top Address Adder 0 174 Route 3 Cell 8 Address 57 Input 2 delay x 256 ms 12 116 Route 3 Top Address 0 175 Route 3 Cell 8 Address Adder 58 Input 3 delay x 256 ms 12 117 Route 3 Top Address Adder 0 176 Route 4 Cell 1 Address	53	•	3	112		0	171		0
56 Input 1 delay x 256 ms 12 115 Route 2 Top Address Adder 0 174 Route 3 Cell 8 Address 57 Input 2 delay x 256 ms 12 116 Route 3 Top Address 0 175 Route 3 Cell 8 Address Adder 58 Input 3 delay x 256 ms 12 117 Route 3 Top Address Adder 0 176 Route 4 Cell 1 Address	-		0	113	Route 1 Top Address Adder	0	172	Route 3 Cell 7 Address	0
57 Input 2 delay x 256 ms 12 116 Route 3 Top Address 0 175 Route 3 Cell 8 Address Adder 58 Input 3 delay x 256 ms 12 117 Route 3 Top Address Adder 0 176 Route 4 Cell 1 Address	55	Input 8 Sec Type & Address Adder	0	114		0	173	Route 3 Cell 7 Address Adder	0
58 Input 3 delay x 256 ms 12 117 Route 3 Top Address Adder 0 176 Route 4 Cell 1 Address	56	Input 1 delay x 256 ms	12	115	Route 2 Top Address Adder	0	174	Route 3 Cell 8 Address	0
	57	Input 2 delay x 256 ms	12	116	Route 3 Top Address	0	175	Route 3 Cell 8 Address Adder	0
50 Input 4 delay v 256 ms 12 118 Route 4 Top Address 0 177 Poute 4 Coll 1 Address Adder	58	Input 3 delay x 256 ms	12		· · · · · · · · · · · · · · · · · · ·	0	176	Route 4 Cell 1 Address	0
33 IIIput 4 deiay x 230 IIIS 12 110 Houte 4 Top Address 0 177 Houte 4 Cell 1 Address Addel	59	Input 4 delay x 256 ms	12	118	Route 4 Top Address	0	177	Route 4 Cell 1 Address Adder	0

CV#	Function/Default Value	Ι	CV#	Function/Default Value	
178	Route 4 Cell 2 Address	0	220	Route 6 Cell 7 Address	0
179	Route 4 Cell 2 Address Adder	0	221	Route 6 Cell 7 Address Adder	0
180	Route 4 Cell 3 Address	0	222	Route 6 Cell 8 Address	0
181	Route 4 Cell 3 Address Adder	0	223	Route 6 Cell 8 Address Adder	0
182	Route 4 Cell 4 Address	0	224	Route 7 Cell 1 Address	0
183	Route 4 Cell 4 Address Adder	0	225	Route 7 Cell 1 Address Adder	0
184	Route 4 Cell 5 Address	0	226	Route 7 Cell 2 Address	0
185	Route 4 Cell 5 Address Adder	0	227	Route 7 Cell 2 Address Adder	0
186	Route 4 Cell 6 Address	0	228	Route 7 Cell 3 Address	0
187	Route 4 Cell 6 Address Adder	0	229	Route 7 Cell 3 Address Adder	0
188	Route 4 Cell 7 Address	0	230	Route 7 Cell 4 Address	0
189	Route 4 Cell 7 Address Adder	0	231	Route 7 Cell 4 Address Adder	0
190	Route 4 Cell 8 Address	0	232	Route 7 Cell 5 Address	0
191	Route 4 Cell 8 Address Adder	0	233	Route 7 Cell 5 Address Adder	0
192	Route 5 Cell 1 Address	0	234	Route 7 Cell 6 Address	0
193	Route 5 Cell 1 Address Adder	0	235	Route 7 Cell 6 Address Adder	0
194	Route 5 Cell 2 Address	0	236	Route 7 Cell 7 Address	0
195	Route 5 Cell 2 Address Adder	0	237	Route 7 Cell 7 Address Adder	0
196	Route 5 Cell 3 Address	0	238	Route 7 Cell 8 Address	0
197	Route 5 Cell 3 Address Adder	0	239	Route 7 Cell 8 Address Adder	0
198	Route 5 Cell 4 Address	0	240	Route 8 Cell 1 Address	0
199	Route 5 Cell 4 Address Adder	0	241	Route 8 Cell 1 Address Adder	0
200	Route 5 Cell 5 Address	0	242	Route 8 Cell 2 Address	0
201	Route 5 Cell 5 Address Adder	0	243	Route 8 Cell 2 Address Adder	0
202	Route 5 Cell 6 Address	0	244	Route 8 Cell 3 Address	0
203	Route 5 Cell 6 Address Adder	0	245	Route 8 Cell 3 Address Adder	0
204	Route 5 Cell 7 Address	0	246	Route 8 Cell 4 Address	0
205	Route 5 Cell 7 Address Adder	0	247	Route 8 Cell 4 Address Adder	0
206	Route 5 Cell 8 Address	0	248	Route 8 Cell 5 Address	0
207	Route 5 Cell 8 Address Adder	0	249	Route 8 Cell 5 Address Adder	0
208	Route 6 Cell 1 Address	0	250	Route 8 Cell 6 Address	0
209	Route 6 Cell 1 Address Adder	0	251	Route 8 Cell 6 Address Adder	0
210	Route 6 Cell 2 Address	0	252	Route 8 Cell 7 Address	0
211	Route 6 Cell 2 Address Adder	0	253	Route 8 Cell 7 Address Adder	0
212	Route 6 Cell 3 Address	0	254	Route 8 Cell 8 Address	0
213	Route 6 Cell 3 Address Adder	0	255	Route 8 Cell 8 Address Adder	0
214	Route 6 Cell 4 Address	0			<u> </u>
215	Route 6 Cell 4 Address Adder	0			
216	Route 6 Cell 5 Address	0			
217	Route 6 Cell 5 Address Adder	0			<u> </u>
218	Route 6 Cell 6 Address	0			$oxed{oxed}$
219	Route 6 Cell 6 Address Adder	0			1

WARNING: This product contains a chemical known to the state of California to cause cancer, birth defects or other reproductive harm.